

East Electronics



Product Specification

48273 Lakeview Blvd Fremont, CA 94538, U.S.A Tel: 510-413-0002 Fax: 510-413-0010

http://www.east-elec.com

Product Name:	SMD External-Driven Piezo Transducer
Part Number:	SFM-11917
Version:	1.04
Date:	2017/10/10
Note:	

Company passed ISO 9001 / ISO TS16949 / ISO 14001Certifications

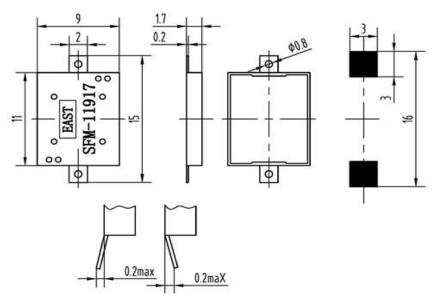
Revision History

Rev.	Description	Author/Date	Checked By	Approver
1.04	Change the company name to East Electronics	SYSTEM 2017-10-10		
1.03	change the paper reel to plastic reel	刘进 2015-5-30	汤礼东	王建成
1.02	Quality Certificate Symbol revised	刘宁 2015-2-4	汤礼东	王建成
1.01	Figure5-9 change from 60- 100S to ≤60S	陈启旺 2013-6-21	张春雷	王建成

East Electronics 1/6

1. Part Number SFM-11917

2. Dimension Drawing (Unit: mm)



SFM-TERMINAL VERSION

RECOMMENDED SMD FOOT PATTERN

Solder paste thickness is not below 0.2mm

3. Specification

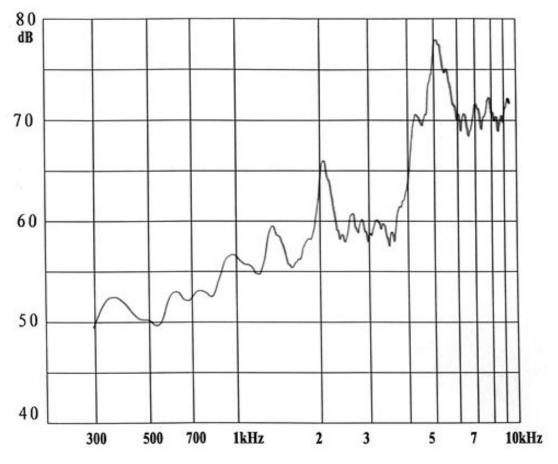
No.	Item	Specification
3-1	Min. Sound Pressure Level	60dB/4.1kHz/3Vp-p square wave /10cm
3-2	Rated Voltage	3Vp-p
3-3	Allowed Input Voltage	25Vp-p
3-4	Capacitance	13±30%nF(At 1000Hz)
3-5	Max. Consumption	3.5mA/4.1kHz/3Vp-p square wave
3-6	Resonant Frequency	4.1 ± 0.3 kHz
3-7	Operating Temperature	-20~+85°C
3-8	Storage Temperature	-20~+85°C
3-9	Case Material /Color	LCP/Black
3-10	Weight	0.3g
3-11	Pin Strength	More than 10N

NOTES:

Test should be made under the conditions of room temperature $(20\pm10^{\circ}\text{C})$, normal humidity $(60\pm20\%)$ and normal atmospheric pressure. In this case, however, that the judgment is questionable, the test conditions are to be changed to room temperature $20\pm2^{\circ}\text{C}$, relative humidity $60\sim70\%$ and normal atmospheric pressure

East Electronics 2/6

4.Typical Frequency Response Curve



Note: Input Voltage 3Vp-p square wave

Distance 10 cm

5. Reliability Test

No.	Item	Method of Test	Tolerance after Testing	
5-1	Operating Temperature	-20~+85°C	Sound pressure level	
5-2	Storage in high temperature	Storage in +85°C test box 96 hours then exposed to the room temperature for 2 hours	initial value ±10dB Max. consumption value ±20% Capacitance value ±20%	
5-3	Storage in low temperature	Storage in -20°C test box 96 hours then exposed to the room temperature for 2 hours		
5-4	Life test in the room temperature	Operate the product continuously 5 seconds on 5 seconds off 300 hours at rated voltage		
5-5	Temperature / humidity cycle test	Storage in +40°C, 93±3%RH test box 96 hours then exposed to the room temperature for 2 hours		
5-6	Temperature (high and low) cycle test	Conduct the test for 5 cycles without applying power then expose to the room temperature for 2 hours.(See Figure 5-6)		

East Electronics 3/6

5-7	Vibration test	Conduct the test for the directions of X Y and Z for 0.5 hour each (total 1.5 hours). To-and Fri sweep time(from 10 to 55Hz and then 55 to 10) under single amplitude of 0.75mm is 3 minute, then expose to the room temperature for 2 hours	
5-8	Drop test	Drop a product naturally from the height of 700mm onto the surface of 100mm thick wooden board. Two directions: upper and side of the product are to be applied for this drop test once respectively	
5-9	Reflow soldering heat resistance	 a) Pre-heating conditions shall be +140°C to 160°C for 160 to 200 seconds. (See Figure5-9) b) Heating conditions shall be within 60 seconds at +200°C min., but peak temperature shall be lower than +260°C. (See Figure 5-9) 	
5-10	Test of soldering	Dip the connecting pins in soldering at 230±5°C for 3±0.5 seconds	Solder shall be attached around over 95% of the dipped portion

NOTE: The pins are allowed to deform after drop test.

Figure 5-6

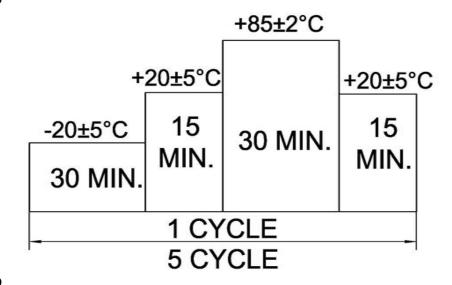
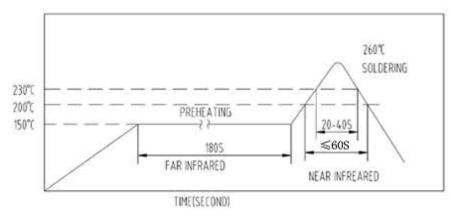
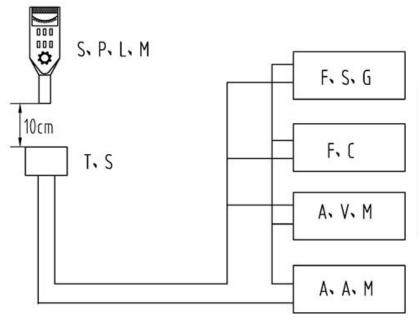


Figure 5-9



East Electronics 4/6

6. Electrical Testing Method



CDIM	C ID I IM	
S.P.L.M	Sound Pressure Level Meter	
T.S	Testing Sample	
F.C	Frequency Counter	
F.S.G	Frequency Signal Generator	
A.V.M	AC Voltage Meter	
A.A.M	AC Ampere Meter	

7. Packing Information

	1 ucking 1 into 1 into 10 into			
No.	Item	Description		
7-1	Tape type information	 a) The design for such tape packing was executed under standard IEC - 286-3 b) The material of the tape is polystyrene in black color. Detailed dimensions are as below: (See Figure 7-1) 		
7-2	Dimensions of the rolling plate	a) The material of the rolling plate is plastic.b) The dimensions of the rolling plate are as below(See Figure 7-2)		
7-3	Packing dimensions and quantity	 a) The rolling plate is packed with2,500 pcs of the transducer per plate. b) The dimension of the outer carton is 380X 350X 350mm containing 10 inner boxes with a total quantity of 25000 pcs of transducer. c) The total gross weight per carton is 11Kgs, while net weight is 7.5Kgs. 		

East Electronics 5/6

Figure 7-1

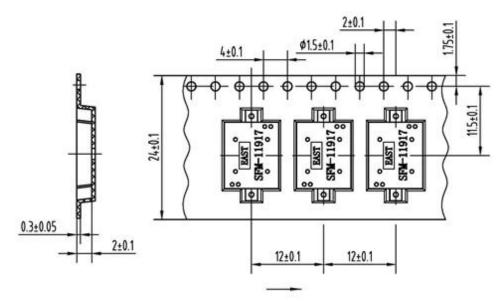
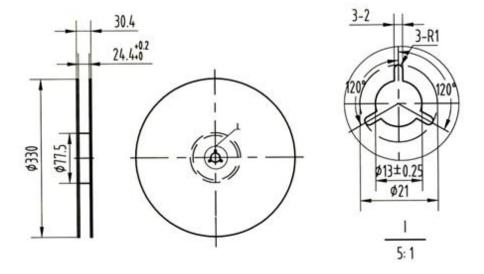


Figure 7-2



East Electronics